Investor Report

Key Fund Information							
Investment Manager	CQS (UK) LLP						
Portfolio Manager	Rupert Mathews						
Fund Launch Date	11 February 2008 ***						
Fund Size	\$132.61m						
Legal Structure	UCITS						
Domicile	Ireland						
SFDR	Article 8						
Reference Currency	USD						
Share Classes	USD, GBP, EUR						
UK Reporting Status	Available for selected share classes						
Income Available	Available for selected share classes						
Dealing	2 days						
Subscriptions	T-2						
Redemptions	T-2						
Entry/Exit Charge	None						
Redemption Fee	None						

Reference Share Class Details						
Share Class A1 USD (Acc)						
Management Fee	1.00% p.a.					
Performance Fee	10% over 3M Libor					
Min Investment	\$250,000					
ISIN	IE00B2PLHH71					
Bloomberg	SALFUNA ID					

Fund	Characteristics ¹	
		ĩ

No. of Positions ²	95
Average Current Yield	1.15%
Average Premium	56.63%
Average Delta	30.70%
Average Life	2 years
No. Long CB Positions ²	71
Weighted Average Carbon Intensity ³	143

Third	Parties	5							
Admi	nistrato	or	Adn	BNP Paribas Fund Administration (Ireland) Limited					
Depos	sitary		2	BNP Paribas Securities Services, Dublin Branch					
Audit	or		Ern	Ernst & Young					
Dick	and Rev	word D	rofilo						
KISK C	anu ke	waru P	onie						
1	2	3	4	5	6	7			
Lower	Risk				High	er Risk			

The Fund is categorised as 4 for the purposes of this table due to investments in convertible

bonds and use of derivatives.

December 2022

Salar Fund

The Salar Fund has outperformed the Refinitiv Global Focus Hedged Convertible Bond Index over its 1, 3 and 5-year periods, with less volatility

Description

Salar is a long-only convertible bond fund managed with an absolute return mentality. It is designed to generate capital growth while seeking to preserve capital through the careful selection of convertible bonds near their bond floor where the underlying equity has potential for price appreciation.

Key Advantages for the Investor

- Capital preservation: Strong focus on credit quality to support downside protection
- Risk-adjusted returns: Positions sought with limited downside risk and upside potential
- Enhanced asymmetry: Selection of bonds that rapidly gain positive equity exposure in rising markets but shed it quickly as equities fall.
- The Fund is classified as Article 8 under the Sustainable Finance Disclosure Regulation (SFDR).

Trailing Net Performance⁴

Past performance does not predict future returns.

	Salar Fund	Refinitiv Global Focus Hedged Convertible Bond Index (USD) % **	Outperformance %
1 Year	-1.34%	-16.00%	14.66%
3 Years (Annualised)	3.05%	0.68%	2.37%
5 Years (Annualised)	3.07%	2.28%	0.79%
Since Inception (Cumulative)	117.08%	96.33%	20.75%
Since Inception (Annualised)	4.64%	4.03%	0.61%
Annualised Volatility (1 year)	7.06%	11.36%	-4.31%
Annualised Volatility (3 years)	7.67%	11.85%	-4.18%
Annualised Volatility (5 years)	6.45%	9.89%	-3.44%

Monthly Net Performance (%)⁴

Past performance does not predict future returns.

	Jan	Feb	Mar	Apr	Мау	Jun	Jul	Aug	Sep	Oct	Nov	Dec	YTD
2022	(1.40)	(0.52)	1.03	(1.42)	(1.27)	(2.81)	2.28	1.65	(3.14)	1.28	3.38	(0.18)	(1.34)
2021	0.76	1.28	0.03	(0.04)	(0.47)	0.13	(0.79)	0.45	(0.16)	0.43	(1.45)	0.92	1.06
2020	(0.96)	(2.59)	(6.97)	4.45	2.23	1.87	1.45	3.06	0.27	0.24	4.57	2.29	9.74
2019	2.61	1.40	0.13	1.22	(1.84)	1.20	0.58	(1.10)	1.02	1.25	1.06	1.17	8.97
2018	0.97	(0.57)	(0.36)	0.97	(0.62)	(0.31)	0.41	0.40	0.58	(2.02)	0.42	(2.27)	(2.44)
2017	0.27	1.00	(0.23)	0.83	0.50	(0.16)	0.46	(0.30)	0.51	1.12	(0.03)	(0.53)	3.46

Please contact CQS for full performance since inception.

The value of securities may go down as well us up, depending on the performance of companies and general market conditions. * Source: CQS as at the last business day of the month at the top of this report. Please note, the CQS Salar Strategy Index USD is a theoretical, non-investable share class. It is made up of a series of share classes in order to demonstrate the longest consistently available track record for the Strategy. Returns are represented by the Salar Strategy Index USD: since inception 30 November 2005 to 10 February 2008, returns are the Salar Fund A USD share class; 11 February 2008 to the present date, returns are the CQS Salar Fund (UCITS) A1 USD share class. Since 11 February 2008, the Strategy has followed the Undertakings for Collective Investment in Transferable Securities Directive (UCITS). The investment process and team have remained substantially the same for the life of the Strategy. Returns are net of fees, expenses and transaction costs. Investors should refer to each specific share class. This document includes historic returns and past performance is not a reliable indicator of future results. ** The Refinitiv Global Focused Hedged Convertible Bond Index (USD) is used as a broad asset class reference, as the Fund is actively managed, and not managed with reference to a benchmark. *** Fund launched as an Irish PLC in 2008 and, following a corporate action in September 2022 converted onto CQS' existing UCITS plc umbrella platform.





Fund Commentary⁵

Market

December saw a partial reversal of the previous two month-rally for risk assets, with both bonds and credit weaker on the month to compound a very poor year for these asset classes; equities, in particular, sold off. The Nasdaq was one of the worst performers, down 8.7% on the month and taking it to down 33.1% on the year, its third-worst performance since 1974! Other major markets were also weak, with the S&P down 5.9%; Eurostox down 4.3%, and the Nikkei down 6.7%. The one bright spot was the Hang Seng which, was up 6.4% on the month.

Initially a weaker than expected US CPI print reinforced the peaking inflation narrative, but this was followed by hikes from the Fed, ECB and BOE coupled with increasingly hawkish commentary from Powell and Lagarde, pushing rates higher and equities lower. December capped an already very poor year for almost all asset classes, as the end of Quantitative Easing (QE) and rising inflation resulted in, for only the second time in the last 100 years, negative returns for both bonds and equities.

Performance

In this context, the Refinitiv Index fell 1.71%, taking its year-to-date (YTD) performance to a negative 16%; the Salar Fund lost 18bp, taking its YTD return to a negative 1.34%. Salar benefited from its Asian exposure, which added nearly 50bp in December; Europe was flat, and US and Japan were both down just over 30bp. On an individual name basis, only one name made over 10bp (a new issue in Link Reit in Asia); there were no losers of over 10bp.

Positioning

Whilst no fund manager likes to be down on the year, the Salar Fund outperformed its reference index by 14.7% in 2022. This was mainly due to four factors:

- 1) Quality focus: As we felt that some Credit wasn't paying investors sufficiently for taking risk, our traditional quality, higher-rated Credit focus helped us spare the negative effect of the sell-off in the lower-rated part of the market.
- 2) Underweight US: Our focus on Credit and valuations has for a long time meant that we have been underweight US Technology and, in particular, non-profitable Tech for many years. This was a significant headwind in the past, but in 2022 it clearly benefitted the Fund, as the Nasdaq and non-profitable Technology were amongst the year's worst performers.
- 3) Short duration: Since we were not being paid for credit or rates, we had a very short duration book, with an average weighted life of 2 years. Until September, we had also hedged our rates exposure beyond 2 years and thus did not suffer as much from the sharp rise in bond yields.
- 4) Valuation and asymmetry focus: This made the Fund less exposed to the cheapening in the Convertibles market and also better placed to take advantage of the moves to actively rotate the portfolios to add and take off risk.

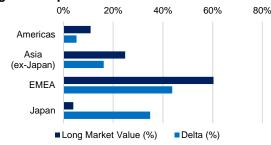
Outlook

Looking forward, we believe Salar is well placed to take advantage of an increasingly dislocated market, maintaining its defensive positioning whilst retaining its potential for upside exposure. Indeed, as we move from QE to QT, performance becomes less about market beta and more about name selection. We believe the bottom-up and research focus of the Fund should benefit it in this environment. The Convertible market as a whole is becoming more interesting as wider rates and spreads, combined with cheaper pricing, give investors a better return profile. Whilst issuance in 2022 was low, over time it has been highly correlated to rates and spreads as companies look to reduce interest costs; we expect issuance to significantly rise this year, with real coupons and lower premiums.

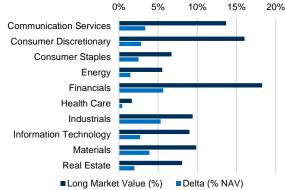
I would like to personally thank you for your support last year and wish you all a very happy and prosperous 2023.

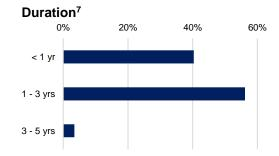
Portfolio Analysis⁶

Regional Exposure

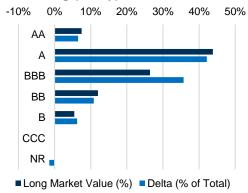


Sector Exposure





Credit Rating (Proxy)⁸



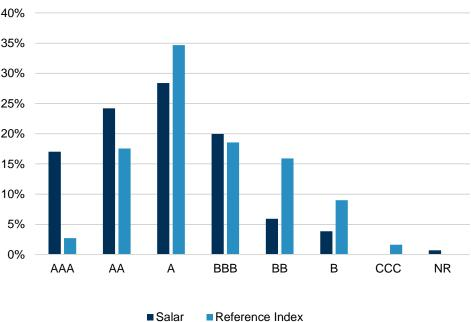
There is no guarantee that the Fund will invest in this way at all or do so in the same manner as set forth in this factsheet. Figures may not sum to 100 due to rounding. The value of securities may go down as well us up, depending on the performance of companies and general market conditions. The value at which securities in certain companies can be liquidated may differ, sometimes significantly, from the interim valuations. Investment in securities of certain companies may be less liquid, more volatile and subject to greater risks than securities of other companies. Investment in emerging markets may increase the volatility of the Fund's Net Asset Value, and accordingly, an investment in the Fund's Shares may be worth more or less on redemption than their original purchase value. As the Fund may invest in derivatives, such as swaps, it may lose more than the amount invested in such derivatives. Investors in shares denominated in a currency other than the base currency of the Fund may be affected by changes in currency movements. For full details of the relevant risks reference should be made to the risk factors sections of the Prospectus and Supplement.



On 14 November 2022, the Salar Fund was classified as Article 8 under the EU Sustainable Finance Disclosure Regulation. The Fund seeks to promote certain environmental and social characteristics, which consist of (i) restricting investment in thermal coal and oil sands; (ii) restricting investment in certain industries considered to be socially harmful; and (iii) not facilitating investment in controversial weapons.

Fund 35% Refinitiv Global Focus Convertible Index 30% 25% 20% 15% 10% 5% 0% AAA AA А Lower carbon emission intensity than investing in the broader

Fund ESG Rating Breakdown (%)⁹



Weighted Average ESG Rating

universe

Weighted Average Carbon Intensity (t/\$m revenue)³



We are a signatory to the Net Zero Asset Managers' initiative and our interim targets have now been approved and published. Please refer to the Net Zero Asset Managers' initiative website (https://www.netzeroassetmanagers.org/signatories/cqs/) for further details.



Please refer to the Net Zero Asset Managers' initiative website (https://www.netzeroassetmanagers.org/ signatories/cqs/) for further details.

The CQS Salar Fund is an Article 8 Fund under the EU Sustainable Finance Disclosures Regulation ('SFDR'). This page does not represent the formal limits and/or restrictions set out in the Fund's investment policy.

Source: CQS. Please refer to page 4 for sources relating to relevant footnotes.

ESG ratings are attributed to issuers using either third party or internal ESG ratings assessed by CQS. The ratings range from AAA-CCC and are based on factors such as climate change, toxic emissions and waste, labour management, health and safety, privacy and data security, corporate governance and behaviour, and remuneration. A waterfall approach is used when assessing the ESG rating portfolio distribution and average rating of the portfolio, whereby (i) if a third party ESG rating is available that rating is used, failing which (ii) CQS' rating will be used. ESG ratings may reflect the subjective opinions of CQS or the relevant third party and may be based on qualitative as well as quantitative data. ESG ratings may be based on unverified third party sources or unaudited financial and non-financial data. ESG rating are not an opinion of the creditworthiness of any issuer.

The value of securities may go down as well us up, depending on the performance of companies and general market conditions. The value at which securities in certain companies can be liquidated may differ, sometimes significantly, from the interim valuations. Investment in securities of certain companies may be less liquid, more volatile and subject to greater risks than securities of other companies. Investment in emerging markets may increase the volatility of the Fund's Net Asset Value, and accordingly, an investment in the Fund's Shares may be worth more or less on redemption than their original purchase value. As the Fund may invest in derivatives, such as swaps, it may lose more than the amount invested in such derivatives. Investors in shares denominated in a currency other than the base currency of the Fund may be affected by changes in currency movements. For full details of the relevant risks reference should be made to the risk factors sections of the Prospectus and Supplement.



Important Information

The Fund was incorporated in Ireland on 27 November 2007 as an investment company with variable capital with limited liability under registration number 449784. The Fund is authorised by the Central Bank as a UCITS pursuant to the UCITS Regulations.

Overall Fund data source: CQS and BNP Paribas Fund Administration Services (Ireland) Limited as at the last business day of the month indicated at the top of page 1.

¹Excludes investments in other CQS-managed Funds, Futures and Interest Rate Swaps.

²Excludes positions with zero market value.

³ Weighted Average Carbon Intensity ("WACI") is estimated using scope 1 & 2 available disclosures or proxy estimates based on comparative data from MSCI. For proxy estimates, we apply a waterfall approach which requires a minimum of 10 issuers within the proxy estimate group. If there are not 10 issuers in the proxy estimate group, it changes to a broader category group to increase the number of comparable issuers and continues moving to a broader group until a minimum group size of 10 issuers are obtained or 'sector' level is reached. The order is sub-industry first, then industry, then industry group, then finally sector. Please note that the WACI score does not include hedges for efficient portfolio management purposes.

⁴ Performance represents the Class A1 USD Shares (Acc) net of fees, expenses and transaction costs from inception of this class to the present date. Investors should refer to each specific share class for the actual historical performance of the relevant class. This factsheet includes historic returns and past performance is not a reliable indicator of future results. The value of investments can go down as well as up.

⁵The Fund may have since exited some or all of the positions detailed in this commentary. Includes data sourced from Bloomberg.

⁶Delta of each instrument weighted according to its market value.

⁷Only includes Convertibles.

⁸Cash is rated according to the issuer rating of the custodian bank.

⁹ESG rating breakdown is calculated based on percentage of assets (excluding cash) and using a waterfall approach. We use the MSCI ESG rating first. Where there is no MSCI ESG rating, we then use the CQS internal ESG rating. MSCI ESG ratings are sourced from MSCI ESG Research LLC. Please see the MSCI ESG Rating disclaimer at the end of this report. Reference index is the Refinitiv Global Focus Convertible Index.

Investors should take into account all characteristics and objectives of the fund as set out in full in the fund's supplement and/or prospectus. Further information on the investment manager's ESG processes and commitments, including its Responsible Investment Policy, can be found on www.cqs.com.

This document has been issued by CQS (UK) LLP which is authorised and regulated by the UK Financial Conduct Authority, CQS (US), LLC which is a registered investment adviser with the US Securities and Exchange Commission, and/or CQS (Hong Kong) Limited, which is authorised and regulated by the Hong Kong Securities and Futures Commission. The term "CQS" as used herein may include one or more of CQS (UK) LLP, CQS (US), LLC, and CQS (Hong Kong) Limited or any other affiliated entity. The information is intended solely for sophisticated investors who are (a) professional investors as defined in Article 4 of the European Directive 2011/61/EU or (b) accredited investors (within the meaning given to such term in Regulation D under the U.S. Securities Act of 1933, as amended) and qualified purchasers (within the meaning given to such term in Section 2(a)(51) of the U.S Investment Company Act 1940, as amended). This document is not intended for distribution to, or use by, the public or any person or entity in any jurisdiction where such use is prohibited by law or regulation.

This document is a marketing communication prepared for general information purposes only and has not been delivered for registration in any jurisdiction nor has its content been reviewed by any regulatory authority in any jurisdiction. The information contained herein does not constitute: (i) a binding legal agreement; (ii) legal, regulatory, tax, accounting or other advice; (iii) an offer, recommendation or solicitation to buy or sell shares or interests in any fund or investment vehicle managed or advised by CQS (a "CQS Fund") or any other security, commodity, financial instrument, or derivative; or (iv) an offer to enter into any other transaction whatsoever (each a "Transaction"). Any decision to enter into a Transaction should be based on your own independent investigation of the Transaction and appraisal of the risks, benefits and appropriateness of such Transaction in light of your circumstances. Any decision to enter into any Transaction should be based on the terms described in the relevant offering memorandum, prospectus or similar offering document, subscription document, key investor information document (where applicable), and constitutional documents and/or any other relevant document as appropriate (together, the "Offering Documents"). Any Transaction will be subject to the terms set out in the Offering Documents and all applicable laws and regulations. The Offering Documents supersede this document and any information contained herein. The Offering Documents for CQS UCITS range of funds is available here (https://www.cqs.com/ucits-funds#global-convertibles) in English (US persons will not be eligible to invest in CQS managed UCITS funds save to the extent set out in the relevant Offering Document). A copy of CQS' Complaints Policy, which sets out a summary of investors' rights, is available here (https://www.cqs.com/site-services/regulatory-disclosures) in English. CQS may

terminate the arrangements for marketing or distribution of any CQS Fund at any time.

Nothing contained herein shall give rise to a partnership, joint venture or any fiduciary or equitable duties. The information contained herein is provided on a non-reliance basis, not warranted as to completeness or accuracy, and is subject to change without notice. Any information contained herein relating to any non-affiliated third party is the sole responsibility of such third party and has not been independently verified by CQS. The accuracy of data from third party vendors is not guaranteed. If such information is not accurate, some of the conclusions reached or statements made may be adversely affected. CQS is not liable for any decisions made or action taken by you or others based on the contents of this document and neither CQS nor any of its directors, officers, employees or representatives accept any liability whatsoever for any errors or omissions or any loss howsoever arising from the use of this document.

Information contained in this document should not be viewed as indicative of future results as past performance of any Transaction is not indicative of future results. Any investment in a CQS Fund or any of its affiliates involves a high degree of risk, including the risk of loss of the entire amount invested. The value of investments can go down as well as up. Future performance is subject to taxation which depends on the personal situation of each investor and which may change in the future. Investments may lead to a financial loss if no guarantee on the capital is in place. An investment in any CQS Fund will involve a number of material risks which include, without limitation, risks associated with adverse market developments, currency and exchange rate risks, risk of counterparty or issuer default, and risk of illiquidity. Any assumptions, assessments, targets (including target returns and volatility targets), statements or other such views expressed herein (collectively "Statements") regarding future events and circumstances or that are forward looking in nature constitute CQS' subjective views or beliefs and involve inherent risk and uncertainties beyond CQS' control. Any indices included in this document are for illustrative purposes only and are not representative of CQS Funds in terms of either composition or risk (including volatility and other risk related factors). Unless stated to the contrary CQS Funds are not managed to a specific index.

The information contained herein is confidential and may be legally privileged and is intended for the exclusive use of the intended recipient(s) to which the document has been provided. In accepting receipt of the information transmitted you agree that you and/or your affiliates, partners, directors, officers and employees, as applicable, will keep all information strictly confidential. Any review, retransmission, dissemination or other use of, or taking of any action in reliance upon, this information is prohibited. Any distribution or reproduction of this document is not authorized and prohibited without the express written consent of CQS, or any of its affiliates. Unless otherwise stated to the contrary herein, CQS owns all intellectual property rights in this document.

CQS is a founder of the Standards Board for Alternative Investments ("SBAI") which was formed to act as custodian of the alternative investment managers' industry best practice standards (the "Standards"). By applying the Standards, managers commit to adopt the "comply or explain" approach described in the Standards. CQS is a signatory of the UN Principles for Responsible Investment related industry associations.

PRI Note: PRI is an investor initiative in partnership with UNEP Finance and the UN Global Compact. GMv10.

Information required, to the extent applicable, for Distribution of Foreign Collective Investment Schemes to Qualified Investors in Switzerland: The offer and the marketing of shares of the Fund in Switzerland will be exclusively made to, and directed at, qualified investors (the "Qualified Investors"), as defined in Article 10(3) and (3ter) of the Swiss Collective Investment Schemes Act ("CISA") and its implementing ordinance, at the exclusion of qualified investors with an opting out pursuant to Art. 5(1) of the Swiss Federal Act on Financial Services FinSA ") and without any portfolio management or advisory relationship with a financial intermediary pursuant to Article 10(3ter) CISA ("Excluded Qualified Investors"). Accordingly, the Fund has not been and will not be registered with the Swiss Financial Market Supervisory Authority ("FINMA") and no representative or paying agent have been or will be appointed in Switzerland. This material and/or any other offering or marketing materials relating to the shares of the Fund may be made available in Switzerland solely to Qualified Investors, at the exclusion of Excluded Qualified Investors. The legal documents of the Fund may be obtained free of charge from Citco Fund Services (Ireland) Limited, Custom House Plaza, Block 6, International Financial Services Centre, Dublin 1, Ireland.

In the European Union: This document is issued by KBA Investments Limited. KBA Investments Limited is licensed in terms of the Investment Services Act (Cap 370) as an Investment Firm and is regulated by the Malta Financial Services Authority (Authorisation ID KIL2-IF-16174).

KBA Investments Limited is licensed in terms of the Investment Services Act (Cap 370) as an Investment Firm and is regulated by the Malta Financial Services Authority (Authorisation ID KIL2-IF-16174). KBA Investments Limited is a sub-distributor in certain countries in the European Union for CQS (UK) LLP.

For the full list of EU countries, please visit the MFSA Financial Services Register at https://www.mfsa.mt/financial-services-register. Registered Office: Trident Park, Notabile Gardens, No 2 - Level 3, Zone 2, Central Business District, Birkirkara, Malta. Registered in Malta No. C97015. GMACv6.

L1029147 / 01.23



CQS (UK) LLP

4th Floor, One Strand, London WC2N 5HR, United Kingdom *T*: +44 (0) 20 7201 6900 | *F*: +44 (0) 20 7201 1200

CQS (US), LLC

152 West 57th Street, 40th Floor, New York, NY 10019, US *T*: +1 212 259 2900 | *F*: +1 212 259 2699

CQS (Hong Kong) Limited

3305 ÅIA Tower, 183 Electric Road. North Point, Hong Kong *T*: +852 3920 8600 | *F*: +852 2521 3189

CQSClientServices@cqsm.com











in Follow us

TCFD



PARTNER

TASK FORCE ON CLIMATE-RELATED FINANCIAL DISCLOSURES



