

Investor Report

28 February 2023

CQS Dynamic Credit Multi Asset Fund

Please note that prior to 27 February 2023 the Fund was called the CQS Sustainable Total Return Credit Fund.

Target Return

The Fund targets a net return of 6-8% per annum over the cycle, with 5-7% estimated volatility¹

| Key Fund Facts | | | | |
|---|---|--|--|--|
| Portfolio Managers | Craig Scordellis and Darren Toner | | | |
| Fund Launch Date | 8 February 2021 | | | |
| AUM | \$39.2m | | | |
| Legal Structure | UCITS | | | |
| SFDR | Article 8 | | | |
| Domicile | Ireland | | | |
| Registered | Finland, France, Germany, Italy, Japan, Luxembourg, Spain, Sweden, United Kingdom | | | |
| Base Currency | GBP | | | |
| Share Classes | EUR, GBP, USD | | | |
| Dealing Frequency Subscriptions and Redemptions | Daily by 1pm Dublin time | | | |

| F Share Class Details | | | |
|-----------------------|-------------------|--|--|
| Management Fee | | 0.35% p.a. | |
| Expenses | | Capped at 0.25% p.a. | |
| Minimum Investment | | £10m (or foreign currency equivalent) | |
| ISIN | GBP EUR USD | IE00BN15XR23 IE00BN15XQ16 IE00BN15XS30 | |
| Bloomberg | GBP EUR USD | CQTRCFG CQTRCFE CQTRCFU | |

| I Share Class Details | | | |
|-----------------------|-------------------|--|--|
| Management Fee | | 0.80% p.a. | |
| Expenses | | Capped at 0.25% p.a. | |
| Minimum Investment | | £1m (or foreign currency equivalent) | |
| ISIN | | IE00BN15XV68 IE00BN15XT47 IE00BN15XW75 | |
| Bloomberg | GBP EUR USD | CQTRCIG CQTRCIE CQTRCIU | |

| Risk and Reward Profile | | | | | | |
|-------------------------|---|---|---|---|---|--------|
| 1 | 2 | 3 | 4 | 5 | 6 | 7 |
| Lowe | r | | | | ŀ | Higher |

Description

The CQS Dynamic Credit Multi Asset Fund ("the Fund") is a flexible multi asset credit solution, combining bottom-up fundamental research and top down asset allocation. It invests primarily across developed market corporate credit.

Key Advantages for the Investor

- Invests in high income assets to deliver high risk-adjusted returns
- Active interest rate duration management
- Volatility management: the Fund has a tactical strategy bucket designed to mitigate undesired risks
- Responsible Investment: the Fund is classified as Article 8 under the Sustainable Finance Disclosure Regulation (SFDR). This categorisation reflects the Fund's binding commitment to responsible investing

Performance²

Past performance does not predict future returns. Share class launch dates vary. Please see Important Information on page 4 for details.

| Share Class | 1 month (%) | 3 months (%) | Year-to-Date (%) | 1 Year (%) | Since Inception Annualised (%) | NAV/ Share |
|-------------|----------------|-----------------|---------------------|---------------|-----------------------------------|---------------|
| F GBP | (0.58) | 1.89 | 1.92 | (5.84) | (1.91) | 96.06 |
| I GBP | (0.62) | 1.78 | 1.86 | (6.14) | (2.26) | 95.36 |
| F EUR | (0.73) | 1.47 | 1.64 | (7.21) | (2.99) | 93.87 |
| I EUR | (0.75) | 1.35 | 1.57 | (6.82) | (3.04) | 93.78 |
| F USD | (0.53) | 2.12 | 2.05 | (4.97) | (2.43) | 95.60 |
| IUSD | (0.56) | 2.02 | 1.99 | (5.37) | (1.90) | 96.09 |

Commentary

Market

February witnessed a reversal of the positive sentiment that characterised January. A continued sell-off in global rates drove total returns into negative territory across Investment Grade (IG), High Yield (HY) and Financials indices. IG notably underperformed HY; for example, while the Bloomberg Global Aggregate Bond Index experienced its worst February since 1990, its January was its best over the same period.

Multiple factors combined to drive the continued sell-off in rates: encouraging US jobs data that was released early in month, continued hawkish central bank rhetoric and stronger-than-expected growth and inflation data.

Despite the heightened rate volatility, spreads were remarkably resilient in HY as compression continued to play out. Lower quality CCC rated bonds outperformed higher quality BB rated securities (spreads of which continue to flag tight relative to historic levels), supported by robust earnings data released thus far, resilient consumer data and relatively strong Equity markets.

HY issuance continues to be lower relative to historic averages and is skewed towards refinancing. When considered alongside constructive mutual fund flows and coupons received, decent real money cash balances continue to provide a positive technical for spreads. Over the month, duration trades were the clear underperformer, with long-end US IG down 5% versus frontend US IG that was down 1.28% (both given on a GBP hedged basis). This led to weakness in global IG versus HY (global IG down 2.4% versus global HY down 0.98%, both given on a GBP hedged basis). AT1 finished between the two: it was weaker than HY but outperformed IG, finishing down 1.51% on a GBP hedged basis.

(continues on page 2)

Investors should note that, relative to the expectations of the Autorité des Marchés Financiers, this UCITS presents disproportionate communication on the consideration of non-financial criteria in its investment policy.

The value of securities may go down as well us up, depending on the performance of companies and general market conditions. The value at which securities in certain companies can be liquidated may differ, sometimes significantly, from the interim valuations. Investment in securities of certain companies may be less liquid, more volatile and subject to greater risks than securities of other companies. Investment in emerging markets may increase the volatility of the Fund's Net Asset Value, and accordingly, an investment in the Fund's Shares may be worth more or less on redemption than their original purchase value. As the Fund may invest in derivatives, such as swaps, it may lose more than the amount invested in such derivatives. Investors in shares denominated in a currency other than the base currency of the Fund may be affected by changes in currency movements. For full details of the relevant risks reference should be made to the risk factors sections of the Prospectus and Supplement. Information about the Fund and copies of the prospectus, the supplement, the key investor information documents, the latest audited annual report and accounts and any subsequent unaudited semi-annual report may be obtained free of charge from the administrator, BNP Paribas Fund Administrator (Ireland) Limited (the Administrator) or the investment manager, CQS (UK) LLP upon request. The Fund is authorised in Ireland and regulated by the Central Bank of Ireland.

CQS Dynamic Credit Multi Asset Fund Factsheet – February 2023




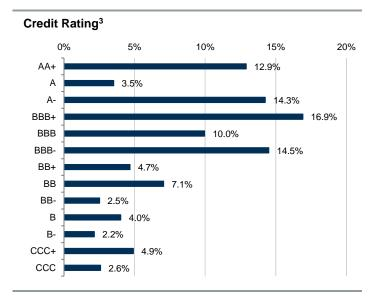
Performance

In a difficult market for credit, we believe that the Fund performed relatively well. It clawed back its underperformance relative to the broader credit market in January to finish above it year-to-date. This positive relative performance was mainly driven by our short-duration bias — which drove outperformance of our IG allocation and strength in our core conviction portfolios. The US HY portfolio's outperformance was driven by idiosyncratic single-name strength. In European HY, the portfolio's outperformance came from pockets of subordinated risk while in the Financials portfolio, outperformance was generated by strength in lower quality Tier 2. The Efficient Portfolio Management (EPM) strategy was also a positive contributor as we took profits on our US HY Credit Default Swap Index (CDX) short.

The Fund continues to prioritise income through 2-5 year US IG bonds and remains underweight duration relative to broader credit markets. Given the sell-off in rates in February we reduced our underweight duration position by adding US 10-year futures. This brought the Fund's duration to c. 4-years from c. 2-years. We also took off our US HY CDX short in the EPM strategy. Within the conviction books, we reduced single-name idiosyncratic risk in European HY, traded some switches in Financials and added a further c. 5% of Fund NAV to our ABS allocation through commercial mortgage backed securities. We are now c. 104% invested, including the 10-year rates trade.

Portfolio Analysis³ (% of Long Exposure)

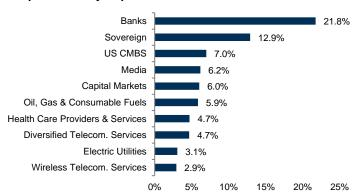




Fund Characteristics

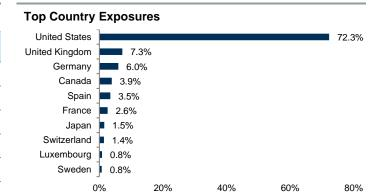
| | Fund |
|--------------------------------------|-------|
| Yield to Expected Maturity (GBP) | 5.81% |
| Weighted Average Credit Spread (bps) | 268 |
| Interest Rate Duration | 4.00 |
| Number of Securities | 88 |
| Average Rating ^{3,4} | BBB+ |
| Total IR Hedge Exposure (%NAV) | 0.0% |

Top 10 Industry Exposures



Top 5 Holdings

| Business Name | Sector | % Long Exposure |
|----------------------|------------|--------------------|
| US | Sovereign | 12.91 |
| CMBX.NA.BBB6 | ABS | 6.98 |
| JP Morgan Chase & Co | Financials | 3.67 |
| Bank Of America | Financials | 3.60 |
| Morgan Stanley | Financials | 2.41 |
| | | |

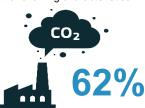


Actual allocations at month end. There is no guarantee that the Fund will invest in this way at all or do so in the same manner as set forth in this factsheet. Figures may not sum to 100 due to rounding and the use of efficient portfolio management techniques.

The value of securities may go down as well us up, depending on the performance of companies and general market conditions. The value at which securities in certain companies can be liquidated may differ, sometimes significantly, from the interim valuations. Investment in securities of certain companies may be less liquid, more volatile and subject to greater risks than securities of other companies. Investment in emerging markets may increase the volatility of the Fund's Net Asset Value, and accordingly, an investment in the Fund's Shares may be worth more or less on redemption than their original purchase value. As the Fund may invest in derivatives, such as swaps, it may lose more than the amount invested in such derivatives. Investors in shares denominated in a currency other than the base currency of the Fund may be affected by changes in currency movements. For full details of the relevant risks reference should be made to the risk factors sections of the Prospectus and Supplement.



The Fund's portfolio currently exhibits the following characteristics:

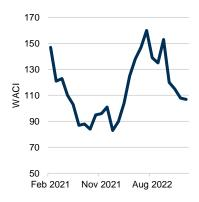


lower carbon emission intensity than the Reference Index5

Weighted Average Carbon Intensity (t/\$m Sales)5

Fund WACI since inception

WACI⁵ (t/\$m Sales)



Weighted Average ESG Rating⁸



2% of the portfolio is invested in issuers with an ESG rating of B or lower.

Responsible Investing

Commitments

As part of CQS' Firm-wide process to drive sustainability, we focus on companies which demonstrate strong ESG characteristics as well as adaptability and resilience in the transition to a low carbon economy.

The Strategy is committed to delivering:

- A portfolio with no more than 20% of NAV in issuers with an ESG rating of B or lower
- A lower WACI than the Reference Index⁵
- A Net Zero portfolio by 2050 or sooner
- Engagement to drive long-term ESG improvement
- Portfolio Decarbonisation Reference Target: 50% reduction in scope 1 and 2 Weighted Average Carbon Intensity by 2030 (from a 28 February 2021 baseline, month end following the Fund's inception)
- Engagement Threshold Target: 70% of financed emissions to be either net zero, net zero aligned or subject to direct or collective engagement and stewardship actions by 2025

Approach

- Fully-integrated ESG investment process
- Follow the CQS five-stage RI process, with portfolio managers required to consider it as part of
- Thorough research by specialist analysts and extensive engagement activity
- Select stronger ESG issuers over weaker ones, all else being equal
- ESG laggards require detailed analysis, rationale and engagement to understand the risks and actions being taken by the company
- A review of ESG characteristics at the monthly Asset Advisory Committee

The Fund's portfolio will not include direct investment in any issuer which:

- Is involved in the production of controversial weapons
- Derives more than 10% of revenue from direct involvement in tobacco, adult entertainment or payday lending
- Derives more than 5% of revenue from direct involvement in thermal coal and/or oil sands

The Fund will also not invest in companies that, to the best of its knowledge, are in breach of the Ten Principles of the UN Global Compact.

Engagement

Trailing 12-month engagements across **MAC Strategies**

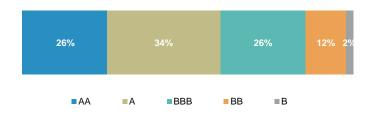
Commentary

As part of CQS' responsible investment integration process, we often have quarterly engagement calls with the banks in which we invest to monitor their progress. In February, we engaged with the Spanish bank Unicaja after they published their FY23 results. Specifically, we aimed to gain a better understanding of the changes to governance that occurred after the Liberbank merger and their progress on climate.

In regard to governance, we learnt that Unicaja has introduced a new Sustainability Committee, with five non-executive members and specific environmental and social roles. We view this as a positive change and will monitor the Committee's progress.

As the Fund is committed to reducing the portfolio's weighted average carbon intensity by 50% by 2030, we closely monitor the carbon emission disclosures and decarbonisation targets of our portfolio companies. Unicaja confirmed to us that they recently measured their scope 3 carbon emissions (they have already disclosed scope 1 & 2) and that they will publish decarbonisation targets in the coming months, which we will assess once available.

Fund ESG Rating Breakdown8



We are a signatory to the Net Zero Asset Managers' initiative and our interim targets have now been approved and published. Please refer to the Net Zero Asset Managers' initiative website (https://www.netzeroassetmanagers.org/signatories/cqs/) for further details.

CQS Dynamic Credit Multi Asset Fund Factsheet - February 2023



Important Information

Source: CQS as at 28 February 2023.

¹Target returns are estimated and net of anticipated fees, expenses and income reinvested. They are based on long-term performance projections of the investment strategy and market conditions at the time of modelling and are therefore subject to change. There is no guarantee that any target return can be achieved. Investors should not place any reliance on such target return in deciding whether to invest in the Fund. Target returns are for illustrative purposes only. For the purposes of this factsheet, we consider the "cycle" to be 5-10 years.

²Class returns are calculated net of fees and expenses and with all dividends and income reinvested on the basis of a holding since inception of such class or, if such class has become dormant at any point following inception, since the first new investment into such class. The Fund launched on 8 February 2021. Investors should note that the base currency of the Fund is UK Sterling, Individuals may have different returns depending upon the date of their investment. Investors should refer to each specific share class for the actual historical performance of the relevant class; please request full history of data from CQS. Class F GBP, I GBP, F EUR, I EUR and I USD launched on 8 February 2021. Class F USD launched 25 May 2021.

³Internal credit ratings and subsequently spread ratings are used where externally sourced credit ratings are not available. Cash allocation is rated according to the issuer rating of the custodian bank.

⁴Weighted Average Rating: positions are weighted according to BEE (Bond Equivalent Exposure (BEE): for equity and debt instruments, the market value of the position, and for derivatives, the notional adjusted by the market value of the position).

⁵Weighted Average Carbon Intensity ("WACI") is estimated using scope 1 & 2 available disclosures or proxy estimates based on comparative data from MSCI. For proxy estimates, we apply a waterfall approach which requires a minimum of 10 issuers within the proxy estimate group. If there are not 10 issuers in the proxy estimate group, it changes to a broader category group to increase the number of comparable issuers and continues moving to a broader group until a minimum group size of 10 issuers are obtained or 'sector' level is reached. The order is sub-industry first, then industry, then industry group, then finally sector. Please note that the WACI score does not include hedges for efficient portfolio management purposes. The Reference Index is the ICE BoA Developed Markets High Yield Index (HYDM).

⁶The CQS Dynamic Credit Multi Asset Fund may invest in issuers which would otherwise be prohibited under the listed exclusions via sustainability-linked bonds, 'social' bonds, 'green' bonds, 'blue' bonds, and/or 'brown' (or 'transition') bonds.

Includes cluster munitions, landmines, incendiary weapons (white phosphorus), blinding laser weapons, non-detectable fragments, depleted uranium weapons, nuclear and biological / chemical weapons.

For the purposes of monitoring the above exclusions, 'direct investment' shall not include exposure of the Fund to the underlying constituents of an index or underlying exposures in ABS transactions, or other similar investments in which the Investment Manager is unable to exercise discretion over the selection of underlying assets or exposures.

⁷This includes engagements with banks to whom we may provide Regulatory Capital Relief.

⁸ESG ratings are attributed to issuers using either third party or internal ESG ratings assessed by CQS. The ratings range from AAA-CCC and are based on factors such as climate change, toxic emissions and waste, labour management, health and safety, privacy and data security, corporate governance and behaviour, and remuneration. A waterfall approach is used when assessing the ESG rating portfolio distribution and average rating of the portfolio, whereby (i) if a third party ESG rating is available that rating is used, failing which (ii) CQS' rating will be used. ESG ratings may reflect the subjective opinions of CQS or the relevant third party and may be based on qualitative as well as quantitative data. ESG ratings may be based on unverified third party sources or unaudited financial and non-financial data. ESG ratings are not an opinion of the creditworthiness of any issuer.

All market data sourced from Bloomberg, Bank of America Merrill Lynch and UBS. Past performance may not be a reliable guide to future performance. The value of investments can go down as well as up.

This document has been issued by CQS (UK) LLP which is authorised and regulated by the UK Financial Conduct Authority, CQS (US), LLC which is a registered investment adviser with the US Securities and Exchange Commission, and/or CQS (Hong Kong) Limited, which is authorised and regulated by the Hong Kong Securities and Futures Commission. The term "CQS" as used herein may include one or more of CQS (UK) LLP, CQS (US), LLC, and CQS (Hong Kong) Limited or any other affiliated entity. The information is intended solely for sophisticated investors who are (a) professional investors as defined in Article 4 of the European Directive 2011/61/EU or (b) accredited investors (within the meaning given to such term in Regulation D under the U.S. Securities Act of 1933, as amended) and qualified purchasers (within the meaning given to such term in Section 2(a)(51) of the U.S Investment Company Act 1940, as amended). This document is not intended for distribution to, or use by, the public or any person or entity in any jurisdiction where such use is prohibited by law or regulation.

This document is a marketing communication prepared for general information purposes only and has not been delivered for registration in any jurisdiction nor has its content been reviewed by any regulatory authority in any jurisdiction.

The information contained herein does not constitute: (i) a binding legal agreement; (ii) legal, regulatory, tax, accounting or other advice; (iii) an offer, recommendation or solicitation to buy or sell shares or interests in any fund or investment vehicle managed or advised by CQS (a "CQS Fund") or any other security, commodity, financial instrument, or derivative; or (iv) an offer to enter into any other transaction whatsoever (each a "Transaction"). Any decision to enter into a Transaction should be based on your own independent investigation of the Transaction and appraisal of the risks, benefits and appropriateness of such Transaction in light of your circumstances. Any decision to enter into any Transaction should be based on the terms described in the relevant offering memorandum, prospectus or similar offering document, subscription document, key investor information document (where applicable), and constitutional documents and/or any other relevant document as appropriate (together, the "Offering Documents"). Any Transaction will be subject to the terms set out in the Offering Documents and all applicable laws and regulations. The Offering Documents supersede this document and any information contained herein. The Offering Documents for CQS UCITS range of funds is available here (https://www.cqs.com/ucits-funds#global-convertibles) in English (US persons will not be eligible to invest in CQS managed UCITS funds save to the extent set out in the relevant Offering Document). A copy of CQS' Complaints Policy, which sets out a summary of investors' rights, is available here (https://www.cqs.com/siteservices/regulatory-disclosures) in English. CQS may terminate the arrangements for marketing or distribution of any CQS Fund at any time.

Nothing contained herein shall give rise to a partnership, joint venture or any fiduciary or equitable duties. The information contained herein is provided on a non-reliance basis, not warranted as to completeness or accuracy, and is subject to change without notice. Any information contained herein relating to any non-affiliated third party is the sole responsibility of such third party and has not been independently verified by CQS. The accuracy of data from third party vendors is not guaranteed. If such information is not accurate, some of the conclusions reached or statements made may be adversely affected. CQS is not liable for any decisions made or action taken by you or others based on the contents of this document and neither CQS nor any of its directors, officers, employees or representatives accept any liability whatsoever for any errors or omissions or any loss howsoever arising from the use of this document.

Information contained in this document should not be viewed as indicative of future results as past performance of any Transaction is not indicative of future results. Any investment in a CQS Fund or any of its affiliates involves a high degree of risk, including the risk of loss of the entire amount invested. The value of investments can go down as well as up. Don't invest unless you're prepared to lose all the money you invest. This is a high-risk investment and you are unlikely to be protected if something goes wrong. Future performance is subject to taxation which depends on the personal situation of each investor and which may change in the future. Investments may lead to a financial loss if no guarantee on the capital is in place. An investment in any CQS Fund will involve a number of material risks which include, without limitation, risks associated with adverse market developments, currency and exchange rate risks, risk of counterparty or issuer default, and risk of illiquidity. Any assumptions, assessments, targets (including target returns and volatility targets), statements or other such views expressed herein (collectively "Statements") regarding future events and circumstances or that are forward looking in nature constitute CQS' subjective views or beliefs and involve inherent risk and uncertainties beyond CQS control. Any indices included in this document are for illustrative purposes only and are not representative of CQS Funds in terms of either composition or risk (including volatility and other risk related factors). Unless stated to the contrary CQS Funds are not managed to a specific index.

The information contained herein is confidential and may be legally privileged and is intended for the exclusive use of the intended recipient(s) to which the document has been provided. In accepting receipt of the information transmitted you agree that you and/or your affiliates, partners, directors, officers and employees, as applicable, will keep all information strictly confidential. Any review, retransmission, dissemination or other use of, or taking of any action in reliance upon, this information is prohibited. Any distribution or reproduction of this document is not authorized and prohibited without the express written consent of CQS, or any of its affiliates. Unless otherwise stated to the contrary herein, CQS owns all intellectual property rights in this document.

CQS is a founder of the Standards Board for Alternative Investments ("SBAI") which was formed to act as custodian of the alternative investment managers' industry best practice standards (the "Standards"). By applying the Standards, managers commit to adopt the "comply or explain" approach described in the Standards. CQS is a signatory of the UN Principles for Responsible Investment and a supporter and participant of certain other responsible investment related industry associations.

PRI Note: PRI is an investor initiative in partnership with UNEP Finance and the UN Global Compact. GMv11. Investors should take into account all characteristics and objectives of the fund as set out in full in the fund's supplement and/or prospectus. Further information on the investment manager's ESG processes and commitments, including its Responsible Investment Policy, can be found on www.cqs.com.

CQS Dynamic Credit Multi Asset Fund Factsheet – February 2023



Information required, to the extent applicable, for Distribution of Foreign Collective Investment Schemes to Qualified Investors in Switzerland:

The offer and the marketing of shares of the Fund in Switzerland will be exclusively made to, and directed at, qualified investors (the "Qualified Investors"), as defined in Article 10(3) and (3ter) of the Swiss Collective Investment Schemes Act ("CISA") and its implementing ordinance, at the exclusion of qualified investors with an opting out pursuant to Art. 5(1) of the Swiss Federal Act on Financial Services FinSA ") and without any portfolio management or advisory relationship with a financial intermediary pursuant to Article 10(3ter) CISA ("Excluded Qualified Investors"). Accordingly, the Fund has not been and will not be registered with the Swiss Financial Market Supervisory Authority ("FINMA") and no representative or paying agent have been or will be appointed in Switzerland. This material and/or any other offering or marketing materials relating to the shares of the Fund may be made available in Switzerland solely to Qualified Investors, at the exclusion of Excluded Qualified Investors. The legal documents of the Fund may be obtained free of charge from Citco Fund Services (Ireland) Limited, Custom House Plaza, Block 6, International Financial Services Centre, Dublin 1, Ireland.

In the European Union:

This document is issued by KBA Investments Limited. KBA Investments Limited is licensed in terms of the Investment Services Act (Cap 370) as an Investment Firm and is regulated by the Malta Financial Services Authority (Authorisation ID KIL2-IF-16174).

KBA Investments Limited is licensed in terms of the Investment Services Act (Cap 370) as an Investment Firm and is regulated by the Malta Financial Services Authority (Authorisation ID KIL2-IF-16174). KBA Investments Limited is a sub-distributor in certain countries in the European Union for CQS (UK)

For the full list of EU countries, please visit the MFSA Financial Services Register at https://www.mfsa.mt/financial-services-register. Registered Office: Trident Park, Notabile Gardens, No 2 - Level 3, Zone 2, Central Business District, Birkirkara, Malta. Registered in Malta No. C97015. GMCAv5.

MSCI Disclaimer:

Certain information contained herein (the "Information") is sourced from/copyright of MSCI Inc., MSCI ESG Research LLC, or their affiliates ("MSCI"), or information providers (together the "MSCI Parties") and may have been used to calculate scores, signals, or other indicators. The Information is for internal use only and may not be reproduced or disseminated in whole or part without prior written permission. The Information may not be used for, nor does it constitute, an offer to buy or sell, or a promotion or recommendation of, any security, financial instrument or product, trading strategy, or index, nor should it be taken as an indication or guarantee of any future performance Some funds may be based on or linked to MSCI indexes, and MSCI may be compensated based on the fund's assets under management or other measures. MSCI has established an information barrier between index research and certain Information. None of the Information in and of itself can be used to determine which securities to buy or sell or when to buy or sell them. The Information is provided "as is" and the user assumes the entire risk of any use it may make or permit to be made of the Information. No MSCI Party warrants or guarantees the originality, accuracy and/or completeness of the Information and each expressly disclaims all express or implied warranties. No MSCI Party shall have any liability for any errors or omissions in connection with any Information herein, or any liability for any direct, indirect, special, punitive, consequential or any other damages (including lost profits) even if notified of the possibility of such damages.

L1043168 / 03.23

CQS (UK) LLP

4th Floor, One Strand, London WC2N 5HR, United Kingdom T: +44 (0) 20 7201 6900 | F: +44 (0) 20 7201 1200

CQS (US), LLC

152 West 57th Street, 40th Floor, New York, NY 10019, US T: +1 212 259 2900 | F: +1 212 259 2699

CQS (Hong Kong) Limited

3305 AIA Tower, 183 Electric Road, North Point, Hong Kong, China T: +852 3920 8600 | F: +852 2521 3189



CQSClientServices@cqsm.com



www.cqs.com



Follow us

Sianatory of:















